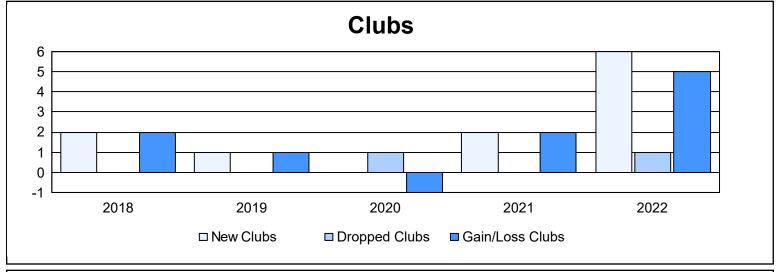
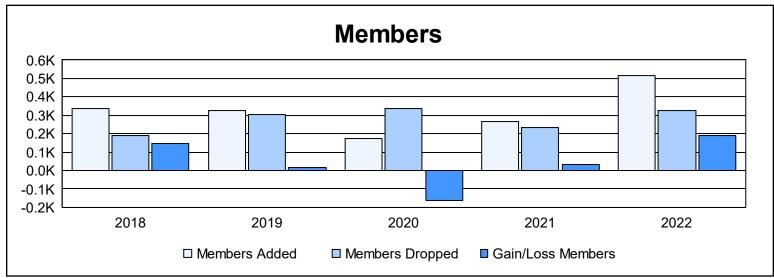
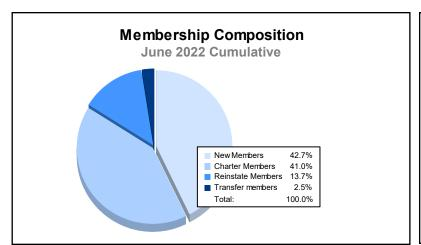
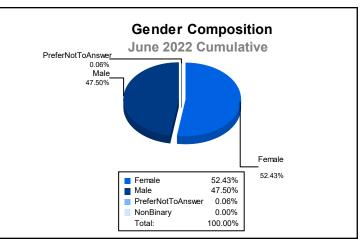
District LB 4 As of June 2022 Cumulative

Year	New Clubs	Dropped Clubs	Gain/ Loss Clubs	New Members	Charter Members	Reinstate Members	Transfer Members	Total Member Added	Total Members Dropped	Gain/ Loss Members
2017-2018	2	0	2	264	54	15	6	339	191	148
2018-2019	1	0	1	264	37	10	12	323	305	18
2019-2020	0	1	-1	134	5	21	11	171	336	-165
2020-2021	2	0	2	190	56	9	11	266	236	30
2021-2022	6	1	5	221	212	71	13	517	328	189
Average	2	0	2	215	73	25	11	323	279	44









MBR0065 Page 2 of 2 8/10/2022 3:04:21PM